

Spec No.: DL-HP10UYC-1W60 Rev No.: V.5 Date: Dec./18/2013 Page: 1 OF 8 HONGKONG DOUBLE LIGHT ELECTRONICS TECHNOLOGY CO.,LIMITED

♦ Features:

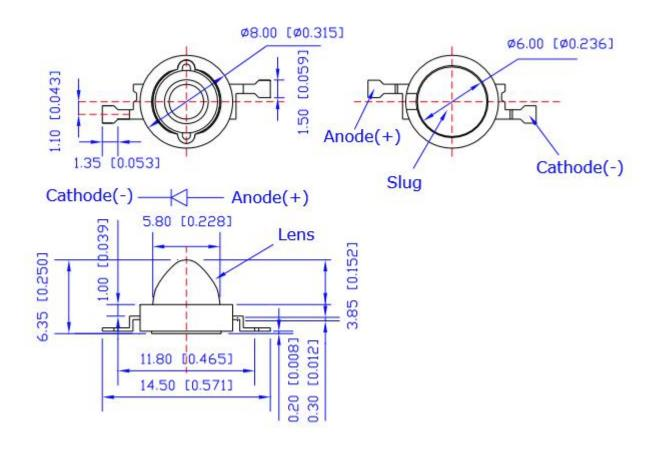
- **1.** Very long operating life (up to 100k hours).
- 2. Available in white, green, blue, red, yellow.
- 3. More energy efficient than incandescent and most halogen lamps.
- 4. Low voltage DC operated.
- 5. Cool beam, safe to the touch.
- 6. Instant light (less than 100 ns).
- 7. The product itself will remain within RoHS compliant Version.

♦ Applications:

- 1. Reading lights (car, bus, aircraft).
- 2. Portable (flashlight, bicycle).
- $3. \quad Mini_accent/Uplighters/Downlighters/Orientation.$
- 4. Bollards/Security/Garden.
- 5. Cove/Undershelf/Task.
- 6. Automotive rear combination lamps.
- 7. Traffic signaling/Beacons/ Rail crossing and Wayside.
- 8. Indoor/Outdoor Commercial and Residential Architectural.
- 9. Edge lit signs (Exit, point of sale).
- 10. LCD Backlights/Light Guides.

Spec No.: DL-HP10UYC-1W60 Rev No.: V.5 Date: Dec./18/2013 Page: 2 OF 8
HONGKONG DOUBLE LIGHT ELECTRONICS TECHNOLOGY CO.,LIMITED www.doublelight.com.cn

♦ Package Dimension:



Part No.	Chip Material	Lens Color	Source Color
DL-HP10UYC-1W60	AlGaInP	Water clear	Ultra Yellow

Notes:

- 1. All dimensions are in millimeters.
- 2. Tolerance is \pm 0.25 mm (.010") unless otherwise noted.

Spec No.: DL-HP10UYC-1W60 Rev No.: V.5 Date: Dec./18/2013 Page: 3 OF 8

HONGKONG DOUBLE LIGHT ELECTRONICS TECHNOLOGY CO.,LIMITED www.doublelight.com.cn

♦ Absolute Maximum Ratings at Ta=25°C

Parameters	Symbol	Rating	Units
Forward Current	IF	500	mA
PeakPulseCurrent (tp≤100μs, Duty cycle=0.25)	I pulse 700		mA
Reverse Voltage	VR	5	V
LED Junction Temperature	Tj	125	$^{\circ}$
Operating Temperature Range	Topr	-40 to +80	$^{\circ}$
Storage Temperature Range	Tstg	-40 to +100	$^{\circ}$
Soldering Time at 260 ℃ (Max.)	Tsol	5	Seconds

◆ Electrical Optical Characteristics at Ta=25°C

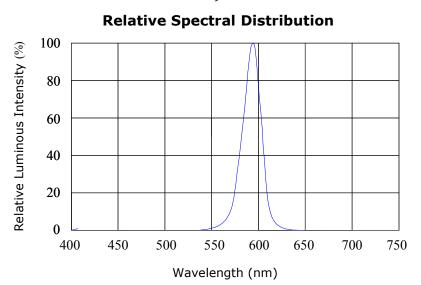
Parameters	Symbol	Min.	Тур.	Max.	Unit	Test Condition
Viewing Angle [1]	$2\theta_{1/2}$		60		Deg	IF=500mA
Forward Voltage [2]	V _F	2.0	2.30	3.00	V	IF=500mA
Reverse Current	I_R			10	μΑ	V _R =5V
Peak Emission Wavelength	λр		592		nm	IF=500mA
Dominant Wavelength	λd		589		nm	IF =500mA
Spectrum Radiation Bandwidth	Δλ		15		nm	IF=500mA
Luminous Flux	Фу	40	50		lm	IF=500mA

Notes:

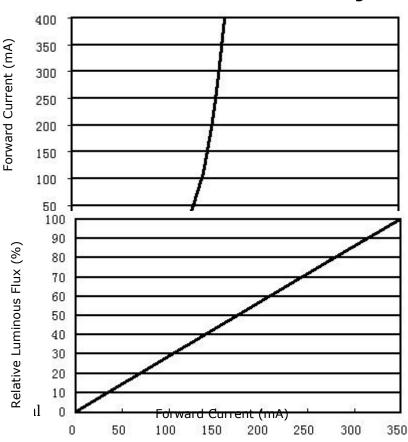
 $1.2\theta1/2$ is the off axis angle from lamp centerline where the luminous intensity is 1/2 of the peak value. 2. Forward Voltage measurement tolerance: $\pm 0.1 \text{V}$

Spec No.: DL-HP10UYC-1W60 Rev No.: V.5 Date: Dec./18/2013 Page: 4 OF 8
HONGKONG DOUBLE LIGHT ELECTRONICS TECHNOLOGY CO.,LIMITED www.doublelight.com.cn

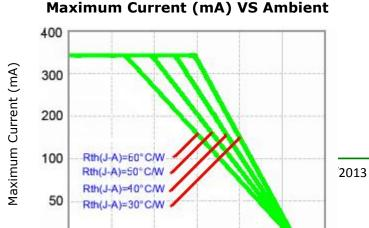
◆ Typical Electrical / Optical Characteristics Curves (25°C Ambient Temperature Unless Otherwise Noted)



Forward Current VS Forward Voltage



Typical Electrical-

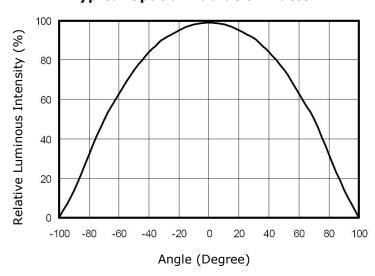


Spec No.: DL-HP10UYC-1W HONGKONG DOUBLE LIGH

Page: 5 OF 8 www.doublelight.com.cn

Ambient Temperature(°C)

Typical Spatial Radiation Pattern



Please read the following notes before using the product:

1. Over-current-proof

Customer must apply resistors for protection, otherwise slight voltage shift will cause big current change (Burn out will happen).

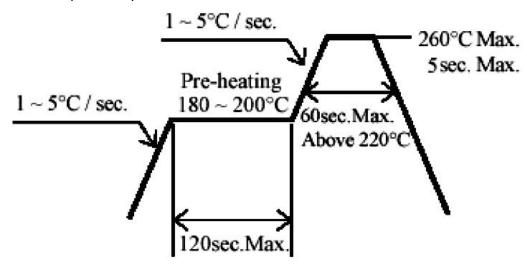
- 2. Storage
 - 2.1 Do not open moisture proof bag before the products are ready to use.
 - 2.2 Before opening the package, the LEDs should be kept at 30℃ or less and 90%RH or less.
 - 2.3 The LEDs should be used within a year.

Spec No.: DL-HP10UYC-1W60 Rev No.: V.5
HONGKONG DOUBLE LIGHT ELECTRONICS TECHNOLOGY CO.,LIMITED

Date: Dec./18/2013 Page: 6 OF 8

www.doublelight.com.cn

- 2.4 After opening the package, the LEDs should be kept at 30° C or less and 70%RH or less.
- 2.5 The LEDs should be used within 168 hours (7 days) after opening the package.
- 2.6 If the moisture adsorbent material (silica gel) has fabled away or the LEDs have exceeded the storage time, baking treatment should be performed using the following conditions. Baking treatment: $60\pm5^{\circ}$ C for 24 hours.
- 3. Soldering Condition
 - 3.1 Pb-free solder temperature profile.

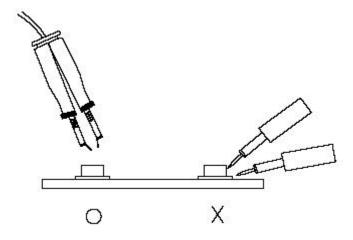


- 3.2 Reflow soldering should not be done more than two times.
- 3.3 When soldering, do not put stress on the LEDs during heating.
- 3.4 After soldering, do not warp the circuit board.
- 4. Soldering Iron

Each terminal is to go to the tip of soldering iron temperature less than 260° C for 5 seconds within once in less than the soldering iron capacity 25W. Leave two seconds and more intervals, and do soldering of each terminal. Be careful because the damage of the product is often started at the time of the hand solder.

5. Repairing


Repair should not be done after the LEDs have been soldered. When repairing is unavoidable, a double-head soldering iron should be used (as below figure). It should be confirmed beforehand whether the characteristics of the LEDs will or will not be damaged by repairing.



6. Caution in ESD

Spec No.: DL-HP10UYC-1W60 Rev No.: V.5 Date: Dec./18/2013 Page: 7 OF 8

HONGKONG DOUBLE LIGHT ELECTRONICS TECHNOLOGY CO.,LIMITED www.doublelight.com.cn



Date: Dec./18/2013 Page: 8 OF 8 Spec No.: DL-HP10UYC-1W60 Rev No.: V.5

HONGKONG DOUBLE LIGHT ELECTRONICS TECHNOLOGY CO.,LIMITED www.doublelight.com.cn